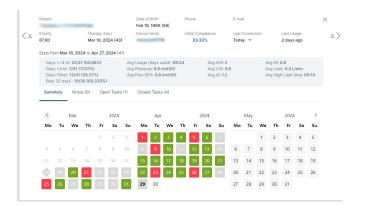
EnsoData Al Powered PAP Therapy Adherence Prediction within React Health Connect

- Equip DME staff to prioritize and give personalized support to patients
- Reduce time spent on patients who will reach 90-day compliance without help
- Increase coach-to-patient ratios and ability to manage more patients
- Improve compliance by focusing on patients needing support



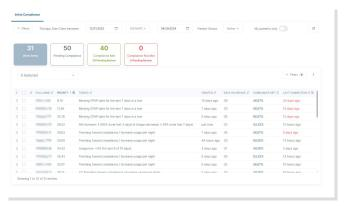
Patient Pop-Up Screen

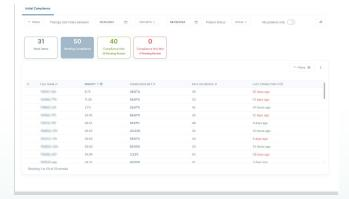
Displays the patient's data in the first 90 days of their compliance journey.

Work Items

Generated by EnsoData AI allow you to manage your patient's by exception

Focusing your time in the patients who need your help the most.





Priority Score

EnsoData Al provides a priority score to all patients in their first 90 days of compliance

The closer to priority score is to zero, the less likely the patient is to achieve adherence without an outreach.

 * All names and serial numbers in this brochure are fictional and for display purposes only.



For additional information, contact your React Health representative or visit **REACTHEALTH.COM**



Cloud-Based Data Sharing Platform



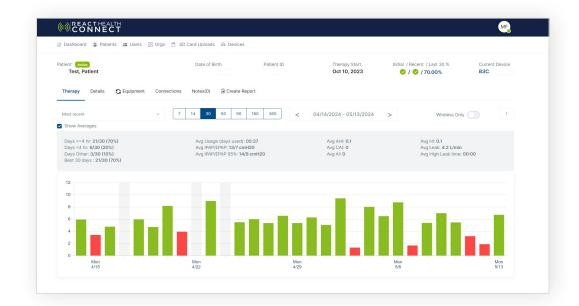
- Data from all sources consolidated in one location, including wireless, SD card, and QR+ code uploads
- Enhanced graphic layout with intuitive, user-friendly navigation
- Refreshed reporting, enhanced security, HIPAA compliant
- Remote management of patient prescription
- Care teams can remotely view trends, track compliance, and make informed treatment decisions



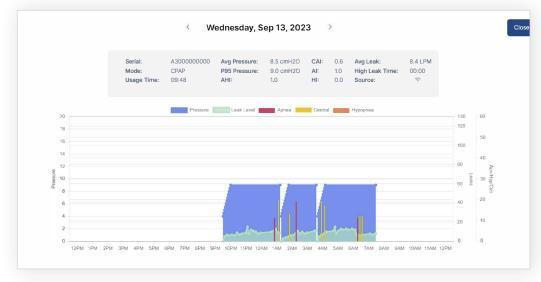
Patient Data

CUSTOMIZABLE PATIENT DATA DISPLAYS

- Configure date range
- See daily averages
- Confirm initial compliance
- Toggle between horizontal, vertical and details views



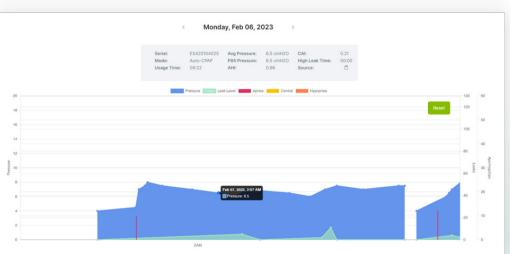
CLICK INTO ANY DAY TO VIEW COLOR-CODED ACTIVITY GRAPH



CLICK AND DRAG OVER ANY SECTION OF GRAPH TO ZOOM IN

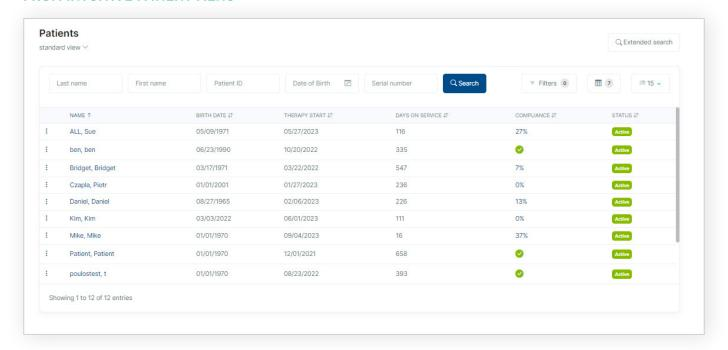


TO LEARN MORE OR BEGIN YOUR ENROLLMENT, SCAN THE QR CODE.



Compliance and Therapy Reports

EASILY ACCESS SPECIFIC PATIENT RECORDS FROM INTUITIVE PATIENT MENU



QUICK, EASY PDF EXPORT OF DATA RICH, USER-FRIENDLY REPORTS





^{*}All names and serial numbers in this brochure are fictional and for display purposes only.